

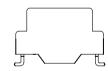


#### NOTES:

- ROHS COMPLIANT
- 2. HEADER: DAP (DIALLYL PHTHALATE) WITH FLAMMABILITY RATING UL 94V-0 OR BETTER.
- 3. STORAGE TEMPERATURE: -50°C TO +125°C
- 4. COMPLIANCE TO J-STD:
  - A. J-STD-002: SOLDERABILITY AT 245°C REFLOW PROFILE
  - B. J-STD-020: LEVEL 1, NO MOISTURE SENSITIVE
  - C. J-STD-075: R7, 245°C MAXIMUM THROUGH REFLOW SOLDER
- 5. TO ORDER TAPE & REEL PACKAGING ADD A "T" SUFFIX TO THE PART NUMBER(i.e HX1198FNL BECOMES HX1198FNLT).







FINAL OUTLINE

@ Copyright, 2014. Pulse Electronics Corp. All rights reserved. Pulse confidential & proprietary. (06/12/14)

PRODUCT DESCRIPTION	TLA DRAWING	PS DRAWING	SHEET	PART NO.	DATASHEET REV.
MDL,SIN,100D,1:1,SM,TU	HX1198FNL-13	PS-2005.002-D	1 OF 3	HX1198FNL	A





# TRANSMIT TD+ 1 0 0 16 TX+ TCT 2 0 15 CMT TD- 3 0 14 TX-

# RECEIVE RD + 6 0 011 RX+ RCT 7 0 010 CMT RD - 8 0 1:1CT

**SCHEMATIC** 

NO CONNECT: PINS 4, 5, 12, AND 13.

## ELECTRICAL CHARACTERISTICS AT +25°C UNLESS OTHER SPECIFIED MEETS IEEE 802.3 SPECIFICATION

PARAMETER	SPECIFICATIONS				
OPERATING TEMPERATURE	−40°C ~ +85°C				
TURNS RATIO	1 : 1 ± 2%				
POLARITY	PER SCHEMATIC				
	100 KHz	1-125 MHz			
INSERTION LOSS	-1.2 dB MAX	-0.2-0.002*f <sup>^1.4</sup> dB MAX			
RETURN LOSS	5MHz	30-80MHz			
$(Z OUT = 100 OHM \pm 15\%)$	-18 dB MIN	-16 + 26LOG (f/30MHz) dB MI			
INDUCTANCE (OCL) (MEDIA SIDE, -40°C ~ +85°C)	350 uH MIN (MEASURED AT 100 KHz, 100 mVRMS)				
CROSSTALK	1 MHz	5-100MHz			
(TX-RX)	-62 dB MIN	-45 + 21LOG <sub>10</sub> (f/30MHz) dB MIN			
DIFFERENTIAL TO	5-200MHz				
COMMON MODE REJECTION	-50+17LOG <sub>10</sub> (f/5MHz) dB MIN				
ISOLATION (INPUT – OUTPUT)	1500 VRMS MIN @ 60 SECONDS				

NOTE: f IS FREQUENCY IN MHz.

# HD Rd← Rx HD Rx HD Rx

LEGEND

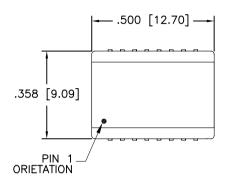
ALL CHANNELS IN PHASE INPUT TO OUTPUT

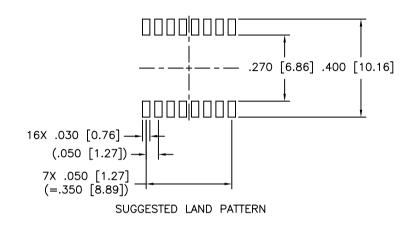
@ Copyright, 2014. Pulse Electronics Corp. All rights reserved. Pulse confidential & proprietary. (06/12/14)

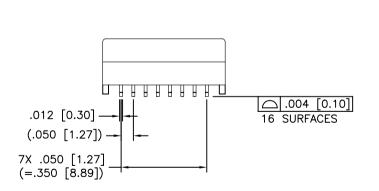
PRODUCT DESCRIPTION	TLA DRAWING	PS DRAWING	SHEET	PART NO.	DATASHEET REV.
MDL,SIN,100D,1:1,SM,TU	HX1198FNL-13	PS-2005.002-D	2 OF 3	HX1198FNL	A

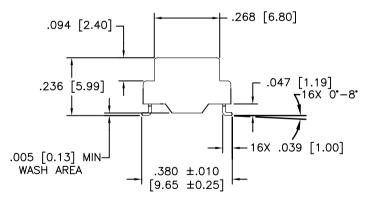












DIMENSIONS ARE IN INCHES [MILLIMETERS] WITH THE FOLLOWING TOLERANCES: [MILLIMETERS] ARE FOR REFERENCE ONLY. .XX=  $\pm$ .01 [ $\pm$ 0.25] .XXX=  $\pm$ .005 [ $\pm$ 0.13]

© Copyright, 2014. Pulse Electronics Corp. All rights reserved. Pulse confidential & proprietary. (06/12/14)

PRODUCT DESCRIPTION	TLA DRAWING	PS DRAWING	SHEET	PART NO.	DATASHEET REV.
MDL,SIN,100D,1:1,SM,TU	HX1198FNL-13	PS-2005.002-D	3 OF 3	HX1198FNL	A

### **Mouser Electronics**

**Authorized Distributor** 

Click to View Pricing, Inventory, Delivery & Lifecycle Information:

### Pulse:

HX1198FNL HX1198FNLT