

Features

- RoHS compliant*
- ESD protection >25 kV
- Low capacitance <0.5 pF
- Low leakage current <50 nA

Applications

- HDMI 1.4
- Digital Visual Interface (DVI)
- USB 3.0 / USB OTG
- Memory protection
- SIM card ports

ChipGuard[®] MLC Series - ESD Protectors

General Information

The ChipGuard® MLC Series has been specifically designed to protect sensitive electronic components from electrostatic discharge damage. The MLC family has been designed to protect equipment to IEC61000-4-2, Level 4 (\pm 8 kV Contact / \pm 15 kV Air Discharge) ESD specifications targeted for high speed USB 3.0/USB OTG, HDMI 1.4, DVI or IEEE1394 applications.

The ChipGuard[®] MLC Series has been manufactured to provide low 0.5 pF capacitance and leakage currents less than 5 nA with excellent clamp qualities, making the family almost transparent under normal working conditions.

Device Symbol



Electrical Characteristics @ 25 °C (unless otherwise noted)

		CG0402MLC-								
Parameter	Symbol	3.3LG	05LG	12LG	24LG	3.3LGA	05LGA	12LGA	24LGA	Unit
Typical Continuous Operating Voltage	VDC	3.3	5	12	24	3.3	5	12	24	V
Typical Clamping Voltage (Note 1)	VC	25							V	
Maximum Capacitance @ 1 VRMS 1 MHz	CO	0.5						pF		
Maximum Leakage Current @ Max. VDC	١L		5						nA	
Typical Trigger Voltage (Note 2)	VT	250						V		
Maximum Response Time	RT	1					ns			
ESD Protection: Per IEC 61000-4-2 Level 4 Min. Contact Discharge Min. Air Discharge Min. Air Discharge		±8 ±15 (Note 3) ±25					kV kV kV			
Operating Temperature	TOPR	-40 to +85 -40 to +125					°C			
Storage Temperature	TSTG	-55 to +150						°C		

Deveryoter	Cumhal	CG0603MLC-							11	
Parameter	Symbol	3.3LE	05LE	12LE	24LE	3.3LEA	05LEA	12LEA	24LEA	Unit
Typical Continuous Operating Voltage	VDC	3.3	5	12	24	3.3	5	12	24	V
Typical Clamping Voltage (Note 1)	٧C	25 25 25					V			
Maximum Capacitance @ 1 VRMS 1 MHz	CO	0.5						pF		
Maximum Leakage Current @ Max. VDC	١L	5	5	5					nA	
Typical Trigger Voltage (Note 2)	VT	250	50 250 250				V			
Maximum Response Time	RT	1					ns			
ESD Protection: Per IEC 61000-4-2 Level 4 Min. Contact Discharge Min. Air Discharge Min. Air Discharge		±8 ±15 (Note 3) ±25					kV kV kV			
Operating Temperature	TOPR	-40 to +85 -40 to +125			°C					
Storage Temperature TSTG		-55 to +150						°C		

Notes: 1. Per IEC 61000-4-2, Level 4 8 kV Contact Discharge. Measurement 30 ns after initiation of pulse.

2. Per IEC 61000-4-2, Level 4 8 kV Contact Discharge. Measurement at maximum pulse voltage.

3. IEC 61000-4-2 ESD Performance will meet minimum 1000 reps without degradation in performance.



WARNING Cancer and Reproductive Harm - <u>www.P65Warnings.ca.gov</u>

*RoHS Directive 2015/863, Mar 31, 2015 and Annex.

Specifications are subject to change without notice.

Users should verify actual device performance in their specific applications.

The products described herein and this document are subject to specific legal disclaimers as set forth on the last page of this document, and at www.bourns.com/docs/legal/disclaimer.pdf.

ChipGuard ® MLC Series - ESD Protectors

CG0402

Series

 1.00 ± 0.15

 (0.04 ± 0.006)

 0.50 ± 0.10

 (0.02 ± 0.004)

 0.36 ± 0.05

 $\frac{(0.014 \pm 0.002)}{0.25 \pm 0.15}$

 (0.10 ± 0.006)

Product Dimensions

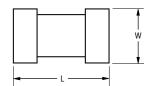
Dimension

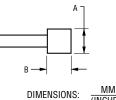
L

W

А

В





DIMENSIONS: (INCHES)

CG0603

Series

 1.60 ± 0.20

 (0.064 ± 0.008)

 0.80 ± 0.20

 (0.032 ± 0.008)

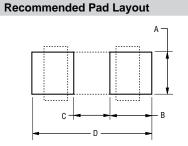
 0.45 ± 0.10

 (0.018 ± 0.004)

 0.30 ± 0.20

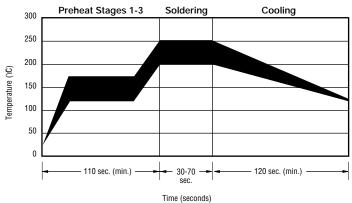
 (0.012 ± 0.008)

BOURNS



Dim.	CG0402 Series	CG0603 Series
А	<u>0.51</u> (0.020)	$\frac{0.76}{(0.030)}$
В	<u>0.61</u> (0.024)	<u>1.02</u> (0.040)
С	<u>0.51</u> (0.020)	<u>0.50</u> (0.020)
D	<u>1.70</u> (0.067)	<u>2.54</u> (0.100)

Solder Reflow Recommendations



	A	Stage 1 Preheat	Ambient to Preheating Temperature	30 s to 60 s
	В	Stage 2 Preheat	140 °C to 160 °C	60 s to 120 s
(С	Stage 3 Preheat	Preheat to 200 °C	20 s to 40 s
	D	Main Heating	200 °C 210 °C 220 °C 230 °C 240 °C 250 °C to 255 °C	60 s to 70 s 55 s to 65 s 50 s to 60 s 40 s to 50 s 30 s to 40 s 5 s
	E	Cooling	200 °C to 100 °C	1 °C/s to 4 °C/s

• This product can be damaged by rapid heating, cooling or localized heating.

Heat shocks should be avoided. Preheating and gradual cooling recommended.

• Excessive solder can damage the device. Print solder thickness of 150 to 200 um recommended.

 Solder gun tip temperature should be kept below 280 °C and should not touch the device directly. Contact should be less than 3 seconds. A solder gun under 30 watts is recommended.

Specifications are subject to change without notice.

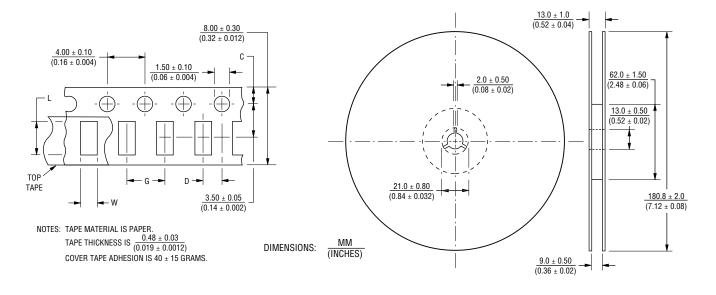
Users should verify actual device performance in their specific applications.

The products described herein and this document are subject to specific legal disclaimers as set forth on the last page of this document, and at www.bourns.com/docs/legal/disclaimer.pdf.

ChipGuard ® MLC Series - ESD Protectors

BOURNS

Packaging Dimensions



Dimension	CG0402 Series	CG0603 Series
С	$\frac{1.75 \pm 0.05}{(0.04 \pm 0.002)}$	$\frac{1.75 \pm 0.10}{(0.04 \pm 0.004)}$
D	$\frac{2.00 \pm 0.02}{(0.08 \pm 0.0008)}$	$\frac{2.00 \pm 0.05}{(0.08 \pm 0.002)}$
L	$\frac{1.12 \pm 0.03}{(0.045 \pm 0.0012)}$	$\frac{1.80 \pm 0.20}{(0.072 \pm 0.008)}$
W	$\frac{0.62 \pm 0.03}{(0.025 \pm 0.0012)}$	$\frac{0.90 \pm 0.20}{(0.036 \pm 0.008)}$
G	$\frac{2.0 \pm 0.05}{(0.08 \pm 0.002)}$	$\frac{4.0 \pm 0.05}{(0.16 \pm 0.002)}$

BOURNS

Asia-Pacific: Tel: +886-2 2562-4117 • Email: asiacus@bourns.com EMEA: Tel: +36 88 885 877 · Email: eurocus@bourns.com The Americas: Tel: +1-951 781-5500 • Email: americus@bourns.com www.bourns.com

How to Order
CG 0n0n MLC - n.n x x x
ChipGuard [®] Product Designator
Package Option 0402 = 0402 Package 0603 = 0603 Package
Multilayer Series Designator —
Operating Voltage** 3.3 = 3.3 V 05 = 5 V 12 = 12 V 24 = 24 V
Low Leakage Current Option L = Low Leakage Current Blank = Standard Product
Tape & Reel Packaging E = 5,000 pcs. per reel (0603 Package) G = 10,000 pcs. per reel (0402 Package)
Operating Temperature Option A = Higher +125 °C Operating Temperature Blank = Standard Product
** Only models lower than 10 yolts require

Only models lower than 10 volts require decimal point.

Specifications are subject to change without notice.

Users should verify actual device performance in their specific applications. The products described herein and this document are subject to specific legal disclaimers as set forth on the last page of this document, and at <u>www.bourns.com/docs/legal/disclaimer.pdf</u>.

Legal Disclaimer Notice

This legal disclaimer applies to purchasers and users of Bourns[®] products manufactured by or on behalf of Bourns, Inc. and its affiliates (collectively, "Bourns").

Unless otherwise expressly indicated in writing, Bourns[®] products and data sheets relating thereto are subject to change without notice. Users should check for and obtain the latest relevant information and verify that such information is current and complete before placing orders for Bourns[®] products.

The characteristics and parameters of a Bourns[®] product set forth in its data sheet are based on laboratory conditions, and statements regarding the suitability of products for certain types of applications are based on Bourns' knowledge of typical requirements in generic applications. The characteristics and parameters of a Bourns[®] product in a user application may vary from the data sheet characteristics and parameters due to (i) the combination of the Bourns[®] product with other components in the user's application, or (ii) the environment of the user application itself. The characteristics and parameters of a Bourns[®] product also can and do vary in different applications and actual performance may vary over time. Users should always verify the actual performance of the Bourns[®] product in their specific devices and applications, and make their own independent judgments regarding the amount of additional test margin to design into their device or application to compensate for differences between laboratory and real world conditions.

Unless Bourns has explicitly designated an individual Bourns[®] product as meeting the requirements of a particular industry standard (e.g., ISO/TS 16949) or a particular qualification (e.g., UL listed or recognized), Bourns is not responsible for any failure of an individual Bourns[®] product to meet the requirements of such industry standard or particular qualification. Users of Bourns[®] products are responsible for ensuring compliance with safety-related requirements and standards applicable to their devices or applications.

Bourns[®] products are not recommended, authorized or intended for use in nuclear, lifesaving, life-critical or life-sustaining applications, nor in any other applications where failure or malfunction may result in personal injury, death, or severe property or environmental damage. Unless expressly and specifically approved in writing by two authorized Bourns representatives on a case-by-case basis, use of any Bourns[®] products in such unauthorized applications might not be safe and thus is at the user's sole risk. Life-critical applications include devices identified by the U.S. Food and Drug Administration as Class III devices and generally equivalent classifications outside of the United States.

Bourns expressly identifies those Bourns[®] standard products that are suitable for use in automotive applications on such products' data sheets in the section entitled "Applications." Unless expressly and specifically approved in writing by two authorized Bourns representatives on a case-by-case basis, use of any other Bourns[®] standard products in an automotive application might not be safe and thus is not recommended, authorized or intended and is at the user's sole risk. If Bourns expressly identifies a sub-category of automotive application in the data sheet for its standard products (such as infotainment or lighting), such identification means that Bourns has reviewed its standard product and has determined that if such Bourns[®] standard product is considered for potential use in automotive applications, it should only be used in such sub-category of automotive applications, it should only be used in such sub-category of automotive applications product in the data sheet as compliant with the AEC-Q standard or "automotive grade" does not by itself mean that Bourns has approved such product for use in an automotive application.

Bourns[®] standard products are not tested to comply with United States Federal Aviation Administration standards generally or any other generally equivalent governmental organization standard applicable to products designed or manufactured for use in aircraft or space applications. Bourns expressly identifies Bourns[®] standard products that are suitable for use in aircraft or space applications on such products' data sheets in the section entitled "Applications." Unless expressly and specifically approved in writing by two authorized Bourns representatives on a case-by-case basis, use of any other Bourns[®] standard product in an aircraft or space application might not be safe and thus is not recommended, authorized or intended and is at the user's sole risk.

The use and level of testing applicable to Bourns[®] custom products shall be negotiated on a case-by-case basis by Bourns and the user for which such Bourns[®] custom products are specially designed. Absent a written agreement between Bourns and the user regarding the use and level of such testing, the above provisions applicable to Bourns[®] standard products shall also apply to such Bourns[®] custom products.

Users shall not sell, transfer, export or re-export any Bourns[®] products or technology for use in activities which involve the design, development, production, use or stockpiling of nuclear, chemical or biological weapons or missiles, nor shall they use Bourns[®] products or technology in any facility which engages in activities relating to such devices. The foregoing restrictions apply to all uses and applications that violate national or international prohibitions, including embargos or international regulations. Further, Bourns[®] products and Bourns technology and technical data may not under any circumstance be exported or re-exported to countries subject to international sanctions or embargoes. Bourns[®] products may not, without prior authorization from Bourns and/or the U.S. Government, be resold, transferred, or re-exported to any party not eligible to receive U.S. commodities, software, and technical data.

To the maximum extent permitted by applicable law, Bourns disclaims (i) any and all liability for special, punitive, consequential, incidental or indirect damages or lost revenues or lost profits, and (ii) any and all implied warranties, including implied warranties of fitness for particular purpose, non-infringement and merchantability.

For your convenience, copies of this Legal Disclaimer Notice with German, Spanish, Japanese, Traditional Chinese and Simplified Chinese bilingual versions are available at:

Web Page: http://www.bourns.com/legal/disclaimers-terms-and-policies PDF: http://www.bourns.com/docs/Legal/disclaimer.pdf

Mouser Electronics

Authorized Distributor

Click to View Pricing, Inventory, Delivery & Lifecycle Information:

Bourns:

 CG0402MLC-05LG
 CG0402MLC-12LGA
 CG0402MLC-3.3LG
 CG0603MLC-05LE
 CG0603MLC-12LE
 CG0603MLC-12LE
 CG0603MLC-05LEA

 3.3LE
 CG0402MLC-3.3LGA
 CG0402MLC-05LGA
 CG0402MLC-12LG
 CG0603MLC-3.3LEA
 CG0603MLC-05LEA

 CG0603MLC-12LEA
 CG0402MLC-24LGA
 CG0603MLC-24LEA
 CG0402MLC-24LGA
 CG0603MLC-24LEA
 CG0402MLC-24LGA